# No.34/16/2011-EO(F) Government of India Ministry of Personnel, P.G. and Pensions Department of Personnel & Training

North Block, New Delhi-1 Dated the 3rd May 2011.

#### TRAINING CIRCULAR

Subject: A Group Training Course in Capacity Building for Developing Communication and Information Environment in Rural Community to be held in Japan from 26th July 2011 to 10th September 2011.

The Japan International Cooperation Agency (JICA), under the Technical Cooperation Programme of the Government of Japan has invited applications for the above programme. The total duration of the course is from June 2011 to November 2011, out of this the core phase from 26th July 2011 to 10th September 2011 will be held in Japan, the preliminary phase and the finalization phase will be held in the candidate's home country. The details of the programme and the application form may be drawn from Ministry of Personnel, Public Grievances and Pensions website: persmin.nic.in

- 2. The Program Objective is to propose a solution for developing communications and an information environment in the rural area of the participants' countries. The overall goal is to narrow down the digital divide to improve living standards and stimulate local industry by improving the Internet usage at local public facilities by developing an approach to promote internet usage and to increase IT literacy among users as part of an overall plan.
- 3. The Candidate should be a technical and managerial level person involved in information communications of a relevant government institution or within the government; have practical experience in Information and communication Technology for more than five years; be under fifty years of age; have proficiency in both written and spoken English; be in good health, both physically and mentally to undergo the above training, and not be serving in any form of military service.
- 4. The fellowship award covers a Round-trip air ticket between an international airport designated by the JICA and Japan; travel insurance from the time of arrival in Japan to departure from Japan; allowances for (accommodation, living expenses, outfit and shipping); expenses for JICA study tours and free medical care for participants who may fall ill after reaching Japan (costs related to pre-existing illness, pregnancy, or dental treatment is not included). The participants are not allowed to take any family member during the training course.
- 5. It is requested that the nomination of the suitable candidates may please be forwarded to this Department in accordance with the eligibility criteria and the terms and conditions of the JICA's Circular dated 20<sup>th</sup> April 2011. The Ministries/State Governments may sponsor the names of only Government/ Public Sector Undertaking functionaries.

- The nomination details should be submitted in the JICA's prescribed proformas (A2A3 Forms) duly authenticated by the Department concerned alongwith the country report.
- The applications should reach this Department through the <u>Administrative Ministry/State Government</u> not later than 6th June 2011. Nominations received after the prescribed date will not be considered.

(Raakesh Mishra) Desk Officer Ph.No. 011 23094575 e-mail: doeof@nic.in

- The Secretary, Department of Telecommunications, Sanchar Bhavan, 20, Ashoka Road, New Delhi.
- The Secretary, Department of Information Technology, Electronics Niketan, 6, CGO Complex, New Delhi.
- 3. The Secretary, Ministry of Rural Development, Krishi Bhavan, New Delhi.
- All State Governments/ Union Territories.
   [With the request to circulate it amongst the related organizations]
  - 5 Director (Technical), NIC with the request to post the circular along with the JICA's circular and the enclosed application Proformas on the Department's website



Japan International Cooperation Agency (Government of Japan)

No. 20/GT-CP/2011

20th April, 2011

Dear Mr. Rakesh Mishra,

A Group Training Course in Capacity Building for Developing Communication and Information Environment in Rural Community will be held in Japan from 26th July, 2011 to 10th September, 2011 under the Technical Cooperation Programme of the Government of Japan.

We are forwarding herewith two copies of the General Information Booklet on the above offer. It is requested that the following documents of the selected candidate may please be submitted to this office by 10th June, 2011:-

- (1) The Nomination Form A2A3 together with the medical history questionnaire
- (2) The desired Job Report
- (3) The desired Selected Rural Area Information and Map

Further details are available in the General Information Booklet. It may be noted that the completed Job Report and the Selected Rural Area Information and Map are essential for screening of applications.

It is further informed that 7 slots are available globally for the above course and it would be much appreciated if you could take further necessary action and submit the nomination(s) of suitable candidate(s) to this office by the designated date.

With regards,

Encl: As stated above.

Mr. Rakesh Mishra

Section Officer

Department of Personnel and Training

Ministry of Personnel, Public Grievances and Pensions

Joul shiel

JICA India Office 2nd Floor, Dr. Gopal Das Bhawan 28, Barakhamba Road, New Delhi-110001

TEL: +91-11-47685500 FAX: +91-11-47685555 URL: http://www.jica.go.jp/

New Delhi

Yours sincerely.

(Hiroshi S

Senior Representative



# TRAINING AND DIALOGUE PROGRAMS

#### **GENERAL INFORMATION ON**

Capacity Building for Developing Communication and Information Environment in Rural Community 地域情報発信能力強化

UFY 2011

<Type: Solution Creation / 類型:課題解決促進型> NO. J11-00649 / ID. 1180953
From June to November 2011

Core Phases in Japan: From July 26, 2011 to September 10, 2011

This information pertains to one of the Training and Dialogue Programs of the Japan International Cooperation Agency (JICA), which shall be implemented as part of the Official Development Assistance of the Government of Japan based on bilateral agreement between both Governments.

#### I. Concept

#### **Background**

Thanks to the effort of governments in developing and developed countries, as well as international organizations such as the International Telecommunication Union (ITU) to promote liberalized communications within developing countries, the information and communication technology infrastructure within the major cities of developing countries continues to improve. In rural areas steady improvements are also being made in the telecommunications infrastructure; however, factors such as geography and population distribution impede this development, and the "digital divide" between urban and rural areas remains large.

Yet, with the information and communications environment in developing countries undergoing rapid change, even more important than improving the telecommunications infrastructure is getting useful information out to rural areas. This training and dialogue program, therefore, is aimed at those government offices at the national, state and local (town and village) levels responsible for information technology and seeks primarily to help develop problem-solving strategies that will promote the flow of information and contribute to the rectification of the digital divide.

#### For what?

To arrange and analyze the problems to remedy the information gap in the rural areas of a participant's country and to propose solutions for the participant's organization

#### For whom?

This program is offered to the departments of national and local government in charge of organizing communication infrastructure and information society

#### How?

- 1. Nominees should submit a Job Report and selected Rural Area Information & Map as screening criteria to select participants.
- Selected participants are required to formulate individual Reports (Inception Report, Interim Report and Final Report) in three different phases.
- 3. When participants come to Japan, please bring a relief map (paper) of the selected area in addition to digital data. These will be used in the network planning practice.
- 4. Participants will have opportunities to learn methods for developing communication and information environment (IT policy, information transmission methods, network planning, and telecommunications technology) through lectures, site visits and network planning practice.
  - At the end of this program, participants will write up an Interim Report on developing communication and an information environment that will lead to problem solving in their respective countries.
- 5. The Interim Report will be shared with their organization and feedback in terms of impact and feasibility will be acquired. Please include these comments in the Interim Report and participants will be required to prepare a Final Report.

#### II. Description

# 1. Title (J-No.): Capacity Building for Developing Communication and Information Environment in Rural Community (J11-00649)

#### 2. Period of program

**Duration of whole program:** 

June to November 2011

**Preliminary Phase:** 

June to July 2011

(in the participant's home country)

Core Phase in Japan:

July 26 to September 10, 2011

**Finalization Phase:** 

September to November 2011

(in the participant's home country)

3. Target Countries: Brazil, India, Indonesia, Sri Lanka and Thailand

#### 4. Overall Goal:

To contribute to improving the digital divide to improve living standards and stimulate local industry by improving the Internet usage at local public facilities by developing an approach to promote Internet usage and to increase IT literacy among users as part of an overall plan.

#### 5. Program Objective:

To propose a solution for developing communications and an information environment in the rural area of the participants' countries

#### 6. Expected Output

- I . To achieve the above Program Objective, participants are expected to stay in Japan;
  - 1) To review the current conditions and identify the issues in the communications and information environment in their respective countries,
- 2) Organize and analyze issues related to information in rural areas and acquire the means of information transmission through case examples.
- 3) To acquire a good understanding of outline and theories essential for developing communication and information environment in rural areas.
- 4) To acquire the practical skills of network planning to transmit information in the rural areas.
- To formulate an Interim Report on developing communications and an information environment of a rural area in their respective countries taking into account feasibility.

II. The Interim Report prepared by the participant is also expected to be used in the participant's home country, and to be shared and discussed within the organization for implementation.

Participants are asked to prepare a Final Report for submission to JICA Tokyo by November 25, 2011.

#### 7. Eligible / Target Organization

This program is offered to the departments of national and local government in charge of organizing the communications infrastructure and information society.

#### 8. Total Number of Participants: 7

#### 9. Language to be used in this program: English

#### 10. Contents

This program consists of the following components. Participants and participating organizations should be aware of the requirement that the selected participants have to formulate individual Reports\* in three different phases.

\* For more details, please see section V and Annex 4 "Inception Report" Details on each component are given below:

Preliminary Phase in a participant's home country				
June 2011 to July 2011				
Selected participants are required	to prepare for the Program in their respective countries.			
Modules	Activities			
1) Submission of Inception	1) Each participant is required to formulate and submit the			
Report	Inception Report by July 15, 2011.			
Note:	2) Each participant is also requested to prepare his/her			
For reports that have been	presentation material for the Inception Report			
submitted, if the any changes	Presentation in Power Point.			
in "3. Selected Rural Area				
Information" has been made,				
please reflect the changes.				
2) Preparation to present the				
Inception Report				

<sup>\*</sup> Inception Report: See ANNEX 4 "Inception Report"

#### Core Phase in Japan

July 26, 2011 to September 10, 2011

Participants dispatched by the organizations attend the Program implemented in Japan

Expected Module	Contents	Methodology
Output		Methodology
1) To review the current conditions and identify the issues in the communications and information environment in their respective countries,  2) Organize and analyze issues related to information in rural areas	Inception Report presentation - Share present situation and respective issues - ICT Development Strategy: Global Challenge for Rural Community  - Basic theories on transmitting information in rural areas - PCM Method (analyzing issues)	Presentation & Discussion & Lecture
and acquire the means of information transmission through case examples	<ul> <li>Research case examples on the Web to organize and transmit information in rural areas.</li> <li>Building an IP network</li> </ul>	
3) To acquire a good understanding of outline and theories essential for developing communication and information environment in rural areas.	Basic theories on rural telecommunication network development - Overview of rural telecommunications - Role of rural telecommunications - Financing for infrastructure development and others	Lecture
4) To acquire the practical skills of network planning to transmit information in the rural areas.	Various telecommunication methods and technologies  - Theory on telecommunications network system  - Information System Theory  - Drill on constructing a telecommunications system  - Constructing a suitable telecommunications system using the given map by each participant  - Presentation and discussion about the constructed system	Lecture & Practice & Site Visit Presentation & Discussion

5) To formulate an Interim	Draft and submit an Interim Report on network	Presentation
Report on developing	development	&
communication and	- Problem analysis using PCM (Project Cycle	Discussion
information environment of	Management) method	
rural areas in their respective	- FS (Feasibility Study)	
countries taking into account	- Drafting an action plan to develop	
feasibility.	communication and the information	4
	environment in a selected area of the	
	participant's home country	
	- Presentation and discussion of the Interim	
	Report ,	L

NOTE: The above contents are subject to minor changes, if necessary

#### Finalization Phase in a participant's home country

September 20011 to November 2011

Participants will present their Interim Report to their organizations, and revise the report. Each participating organization considers the feasibility of the plan and formulates it as Final Report.

This phase marks the end of the Program.

Expected Module Output	Activities
<ul> <li>To share their Interim Report in the organization and discuss its realization and implementation.</li> <li>To finalize the Interim Report as a Final Report and submit it</li> </ul>	<ol> <li>Each participant is required to make a presentation of his/her Interim Report in his/her organization and add any information that is lacking based on his/her organization's comments/feedback.</li> <li>Each participant's organization is required to give the comments on his/her Interim Report and to submit a revised report as a Final Report by November 25, 2011.</li> </ol>

#### III. Conditions and Procedures for Application

#### 1. Expectations for the Participating Organizations

- (1) This program is designed primarily for organizations that intend to address specific issues or problems identified in their operation. Participating organizations are expected to use this program for those specific purposes.
- (2) This program is enriched with contents and facilitation schemes specially developed in collaboration with relevant prominent organizations in Japan These special features enable the program to meet the specific requirements of applying organizations and effectively help them to resolve the issues and problems.
- (3) As this program is designed to help organizations come up with concrete solutions for their issues, participating organizations are expected to ensure enough time for the participants to carry out the activities of the Preliminary Phase described in section II-10.
- (4) Participating organizations are also expected to make the best use of the results achieved by their participants in Japan by carrying out the activities of the Finalization Phase described in section II-10.

#### 2. Nominee Qualifications

Applying Organizations are expected to adequately select nominees. Nominees must:

- (1) Present position, assignment:
  - A technical and managerial level person involved in information communications of a relevant government institution or within the government.
- (2) Occupational background: Practical experience in Information & Communication Technology for more than five (5) years,

#### Note:

### Since practical training in network design is scheduled, the participant must have the knowledge and experience of an ICT technician

- (3) Age: In principle, under fifty (50) years of age
- (4) Language: Fluent command of spoken and written English. English proficiency equivalent to a TOEFL score of higher than 500 is recommended,
- (5) Health: Physically and mentally healthy to undergo this program\*, and \*as the schedule of this course is rather tight and may include field trips that would be too demanding for pregnant women, pregnancy is a disqualifying condition for participation in this program
- (6) Other prerequisites: Is not serving in any form of military service

#### Note:

Nominees who have previously participated in JICA programs for similar subjects will be given lower priority than those who have never participated in JICA training programs.

#### 3. Required Documents for Application

#### (1) Application Form

The Application Form is available at the respective countries' JICA offices or the Embassies of Japan.

- (2) Job Report (Annex 2)
- (3) Selected Rural Area Information & Map (Annex 3).
- (4) Nominee's English Score Sheet

If nominees have any official documentation showing English language proficiency (e.g., TOEFL, TOEIC, IELTS), please attach it (or a copy) to the Application Form.

#### Note:

As "Job Report (Annex 2)" and "Selected Rural Area Information & Map (Annex3)" are important reference for screening nominees, applications that are submitted without these documents will be disqualified.

#### 4. Procedure for Application and Selection

#### (1) Submitting Application Documents:

Closing date for application to the JICA Tokyo International Center in JAPAN, which organizes this program: June 10, 2011

#### Note:

Please confirm the closing date set by the JICA offices or Embassies of Japan in your country to meet the final date in Japan.

#### (2) Selection

After receiving the document(s) through due administrative procedures in the respective governments, the respective countries' JICA offices (or Embassies of Japan) will screening them, and send the documents to the JICA Tokyo International Center. Selection will be made by the JICA Tokyo International Center in consultation with the organizations concerned in Japan based on the submitted documents.

The organization with intention to utilize this program will be highly valued in the selection.

#### (3) Notice of Acceptance

Notification of the results will be made by the respective countries' JICA offices (or Embassies of Japan) to the respective Governments by <u>not later than June 24, 2011.</u>

#### 5. Document to be submitted by accepted participants:

#### Inception Report -- to be submitted by July 15, 2011

On receiving a Notice of Acceptance, accepted participants are required to prepare an Inception Report (detailed information is provided in the ANNEX 3 "Inception Report". The Inception Report should be sent to the JICA Tokyo International Center by July 15, 2011, preferably by e-mail to Someya, Yuko@jica.go.jp

#### 6. Conditions for Attendance:

- (1) to observe the schedule of the program,
- (2) not to change the program subjects or extend the period of stay in Japan,
- (3) not to bring any members of their family,
- (4) to return to their home countries at the end of the program in Japan according to the travel schedule designated by JICA,
- (5) to refrain from engaging in political activities, or any form of employment for profit or gain,
- (6) to observe Japanese laws and ordinances. If there is any violation of said laws and ordinances participants may be required to return part or all of the training expenditure depending on the severity of said violation.
- (7) to observe the rules and regulations of their place of accommodation and not to change the accommodation designated by JICA, and
- (8) to participate in the whole program including a preparatory phase prior to the program in Japan.

#### IV. Administrative Arrangements

- 1. Organizer: JICA Tokyo International Center (JICA TOKYO)
- 2. Implementing Partner: The ITU Association of Japan, Inc. (ITU-AJ)

Address: 3rd floor Kanda KS Bldg.,

1-8-6 Kaji-cho, Chiyoda-ku, Tokyo 101-0044, Japan

#### 3. Travel to Japan

- (1) Air Ticket: The cost of a round-trip ticket between an international airport designated by JICA and Japan will be borne by JICA.
- (2) Travel Insurance: Term of Insurance: From arrival to departure in Japan.

\*Traveling time outside Japan shall not be covered.

#### 4. Accommodation in Japan

JICA will arrange the following accommodations for the participants in Japan:

JICA Tokyo International Center (JICA TOKYO)

Address: 2-49-5 Nishihara, Shibuya-ku, Tokyo 151-0066, Japan

TEL: 81-3-3485-7051 FAX: 81-3-3485-7904

(where "81" is the country code for Japan, and "3" is the local area code)

If there is no vacancy at JICA TOKYO, JICA will arrange alternative accommodations for the participants. Please refer to facility guide of TIC at its URL,

http://www.jica.go.jp/english/contact/domestic/pdf/welcome.pdf

#### 5. Expenses

The following expenses will be provided for the participants by JICA:

- (1) Allowances for accommodation, living expenses, outfit, and shipping
- (2) Expenses for study tours (basically in the form of train tickets).
- (3) Free medical care for participants who become ill after arriving in Japan (costs related to pre-existing illness, pregnancy, or dental treatment are not included)
- (4) Expenses for program implementation, including materials
- (5) For more details, please see p. 8-16 of the brochure for participants titled "KENSHU-IN GUIDE BOOK," which will be given to the selected participants before (or at the time of) the pre-departure orientation.

#### 6. Pre-departure Orientation

A pre-departure orientation will be held at the respective countries' JICA offices (or Embassies of Japan), to provide participants with details on travel to Japan, conditions of the workshop, and other matters.

#### V. Others:

Participants of this training program are required to submit the following 3 (three) "Reports". An overview of each "Report" is as follows.

#### 1. Inception Report (Submission Deadline: July 15, 2011)

Purpose: To collect basic data for formulating the Interim Report on developing communications and the information environment, together with the "Selected Rural Area Information & Map (Annex 3)".

For more details, please see Annex 4 "Inception Report"

Before coming to Japan, selected participants are required to prepare an Inception Report (detailed information is provided in the ANNEX 4 "Inception Report". The Inception Report should be sent to JICA Tokyo International Center by July 15, 2011, preferably by e-mail to Someya. Yuko@jica.go.jp

\* Please update the "Selected Rural Area Information & Map (Annex 3)" if necessary.

Participants are also required to make a presentation of the Inception Report in the second week of the program in Japan.

#### 2. Interim Report (to be submitted during the Core Phase in Japan)

Purpose: To formulate a draft action plan to promote communications development and an information environment that will lead to problem solving.

Topics to be included:

- ✓ background of the selected area
- ✓ problem analysis by the PCM (Project Cycle Management) method
- ✓ Ideas for resolving the information-gap in the selected area
- ✓ Network planning on the actual topographic map of the selected area as the infrastructure to resolve the information-gap
- ✓ cost estimation, etc.
- \* Time is allocated to write the Interim Report during the program in Japan.
- \* Presentation and discussion of the Interim Report is to be held at the end of program in Japan.

#### 3. Final Report (Submission Deadline: November 25, 2011)

Purpose: To formulate an action plan to promote communications development and information environment that will lead to problem solving.

Each participant is required to make a presentation of his/her Interim Report in his/her organization and supply necessary information based on comments/feedback from his/her organization.

What is to be added to the Interim Report for the Final Report:

- ✓ Feedback from the organization
- ✓ Supplemental information

Each participant's organization is required to provide comments on his/her Interim Report and to submit the revised report as the Final Report by November 25, 2011.

#### VI. ANNEXES:

- 1. Reference (Course schedule in 2010) (ANNEX 1)
- 2. Job Report (ANNEX 2)
- 3. Selected Rural Area Information & Map (Annex 3)
- 4. Inception Report(ANNEX 4)

#### ANNEX 1

#### Reference (Course schedule in 2010)

(The below contents may be subject to changes in 2011)

Dat	te	Time				Accommod	
						ation	
		9:00	~	12:00	Briefing		
7/28	Wed	13:30	~	14:30	Program Orientation	-	
		15:00	~	16:00	Return flight meeting	ļ	
7/29	Thu	9:30	~	16:10	General Orientation		
7/30	Fri	10:00	~	17:15	General Orientation		
7/31	Sat				off the state of t		
8/1	Sun				off 1		
		9:30	~	10:30	ITU-AJ Orientation		
8/2	Mon	10:30	~	12:30	Outline of the Telecommunications in Japan		
0/2		13:30		16:30	Briefing and Discussion for Interim Report		
		13:30	~	10;30	(check each country's map)		
8/3	Tue	9:30 ~ 13:00		13:00	Presentation of Interim Report		
6/3	iue	13:00 ~ 14:30		14:30	Welcome Party	JICA	
	Wed		9:30		12:30	ICT Development Strategy: Global Challenge	Tokyo
8/4		9.50	0.00	12,30	for Rural Community	TORYO	
		13:30	~	16:30	Development of Rural Telecommunications		
		9:30	~	12:30	Fundamentals of Rural Telecommunications		
8/5	Thu	9.30		12:30	Network		
		13:30 ~ 16:30		16:30	Cases of Universal Service Fund System		
		9:30	~.	12:30	Actively Promote Use of the ICT Utilization in		
8/6	Fri	9,50	~	12.30	Rural Area		
		13:30	~	16:30	Fundamentals of Photonic Networks	•	
8/7	Sat				off of the second of the secon		
8/8	Sun				off rathless land		
		9:30	.~	12:30	Mobile Systems - Overview and GSM System-		
8/9	Mon	12.20		16:30	Radio Access Network Design and Major		
		13:30		~ 10:30	Services of W-CDMA		

8/10	Tue	9:30	~	12:30		Fundamentals of System Planning for Rural Telecommunications				
		13:30	~	16:30						
		9:30	~	12:30		·				
8/11	Wed	13:30	~	16:30						
0.440		9:30	~	12:30		Network Planning Workshop				
8/12	Thu	13:30	~	16:30	(Lecture, WS, Pr	esentation)				
0.74.0	g 4	9:30	~	12:30			ı			
8/13	Fri	13;30	~	16:30		•				
8/14	Sat				off					
8/15	Sun	25 AND 18 AND			off					
And Water Start State of the say log .		9:30	~	12:30		Building an IP Network				
		13:30	~	14:30	IP Network	Fiber-to-Home System				
8/16	Mon	14:30	~	15:30	Construction	Residential ICT	,			
		45.00		10.00	Method 1	Introduction to the				
		15:30	~	16:30		Set-Top-Box				
0 /4 3	_	9:30	~	12:30	IP Network	1.1	ı			
8/17	Tue	13:30	~	16:30	Construction Method 2	Internet Servers				
0./10		9:30	~	11:30		Outline				
8/18	Wed	11:30	~	16:30		Web Contents (WS)				
8/19	Thu	9:30	~	15:30	Website Design	Website Communication (WS)				
		15:30	~	16:30	Workshop	Mala Danism (MC)				
0./00		9:30	~	14:30		Web Design (WS)				
8/20	Fri	14:30	~	16:30	1	Website maintenance				
8/21	Sat	1			off					
8/22	Sun				off					
0./00		9:30	~	12:30		. It a man				
8/23	Mon	13:30	~	16:30	Feasibility Study	items				
0 /0 4	<b>T</b>	9:30	~	12:30	DOM Matte - al					
8/24	Tue	13:30	~	16:30	PCM Method PCM Method					
0 /05	Wad	9:30	~	12:30			İ			
8/25	Wed	13:30	~	16:30						
					Travel and lunch					
8/26	Thu	14:00	~	17:00	Visit ① IRU Implementation in Kamigori Town		Hotel			

		10:00	~	12:00	Visit:② Overseas Implementation of Solar		
8/27	Fri				System	Hotel	
0, 2,		14:30	~.	17:00	Visit:③ Latest Technology Trends in NTT		
		14.50	. •	17.00	West Research Center		
8/28	Sat	8:45	~	12:30	Kyoto Morning Tour		
					Travel back		
8/29	Sun				off balance is a second of the		
8/30	Mon	9:30	~	12:30	PCM Method		
0/30	MOU	13:30	~	16:30		]	
0./01	т	9:30	~	12:30	Interior Demont (DOM)		
8/31	Tue	13:30	~	16:30	Interim Report (PCM)		
9/1	Wed	9:30	~	12:30	Let - in December (DOM)	1	
9/1	wed	13:30	~	16:30	Interim Report (PCM)		
9/2	Thu	9:30	~	12:30	Interim Report (Network Planning)		
9/2	Thu	13:30	~	16:30	Interim Report (Network Flanning)	JICA	
9/3	Fri	9:30	~	12:30	Interim Report (Network Planning)	Tokyo	
9/ J	LII	13:30	~	16:30	Internit Report (Network Planning)		
9/4	Sat				öff		
9/5	Sun				off 1 1 1 1 1 1 1 1 1 1 1 1 1 1 1 1 1 1		
9/6	Mon	9:30	~	12:30	Interim Report (ICT)		
370	IVIOIT	13:30	~	16:30	Interim Neport (101)		
9/7	Tue	9:30	~	12:30	Interim Report (ICT)		
3/1	tuc	13:30	~	16:30	meenin Hebott (101)		
9/8	Wed	9:30	~	12:30 Interim Benert (Drafting)	Interim Report (Drafting)		
3/0	1160	13:30	~	16:30	median report (braiding)		
9/9	Thu	9:30	~	13:30	Interim Report (Presentation)		
9/10	Fri	10:00	~	11:00	Evaluation Meeting		
3/10	10   11		~	11:30	Closing Ceremony		

#### Job Report

- ✓ All the nominees are required to submit a Job Report, which is essential for screening the nominees. Those who do not submit this report will be at a disadvantage during the selection process due to the luck of relevant professional information. Please make sure to submit the report without fail.
- ✓ This report consists of two parts, Part 1 to be filled in by the nominee and Part 2 to be filled in by the supervisor of the nominee.
- ✓ The report should be submitted together with the Application Form to the JICA Tokyo no later than June 10, 2011.

#### Part 1: Filled in by the Nominee

1) Regarding the organization th 1-1) Background of the organiza	•	_		ss, etc.)	,
1-2) Vision and Strategy for deve	elopir	ng communi	ications and info	ormatio	n environment
1-3) Organization's projects for 1	ural	area (comp	oleted, on-goin	g and p	planned projects)
2) Regarding the nominee					
2-1) Main field and experience of	of you	ur work			
	Ma	in Field	Experience: i	f yes,	Number of
	(tic	k one)	tick as necess	sary	working years
1. Optical fiber Transmission	<u> </u>				
2. Radio wave Transmission	<b></b>				
3. Satellite Communication					
4. I.P.					
5. Operation & Maintenance					
6. Network Planning					
7. Others					
(					
2-2) Details of your position and	l duti				
FROM (MONTH/YEAR):		TO (MON	TH/YEAR):	TITLI 	E OF YOUR POST:
NAME OF EMPLOYER:				TVDE	OF BUSINESS:
DESCRIPTION OF YOUR DUTIE	S·			1 1 1 1 1	OF BOSHVESS.
FROM (MONTH/YEAR):		TO (MON	TH/YEAR):	TITLE OF YOUR POST:	
NAME OF EMPLOYER:				TYPE	OF BUSINESS:
DESCRIPTION OF YOUR DUTIE	S:				

FROM (MONTH/YEAR):	TO (MONTH/YEAR):	TITLE OF YOUR POST:
NAME OF EMPLOYER:		TYPE OF BUSINESS:
DESCRIPTION OF YOUR DUTIES:		
2-3) Experience in outside-plant netwards. Title of your position:	vorking	
b. Description of your duties:		
2-4) Involvement/ duties in developing present or in the future	ng communications and an	information environment at
<ul><li>3) Your expectations of this program</li><li>3-1) What do you think you need information environment?</li></ul>	to promote communic	ations development and an
3-2) What do you want to learn mos	t in this program?	
Name:		
Organization:		
E-mail Address:		
Date:		
Signature:		

#### Part 2: To Be Filled in by the Supervisor of the Nominee

This report will be used only for screening the nominees for this course. This part should be filled in by the supervisor of the nominee and will constitute an important part of the selection process together with "Part 1" which is to be filled in by the nominee.

This program requires active participation of the organization that the participant works for during the preliminary and final phases of the program. The specific cooperation required is mentioned below. Please be aware of this requirement when filling out the application.

- > The participant of this program is required to submit reports before and after the training program in Japan, which may require preparation during ordinary working hours.
- ➤ Prior to submitting the Inception Report by the participant, the organization must select the model area where rural telecommunications network development will be planned in Japan during the program.
- Feedback should be given on the content of Interim Report, which will be presented by the participant on his/her return home from Japan.
- 1) What does your organization need to promote communications development and an information environment?
- 2) What do you expect the nominee to learn in this program?
- Possibility of the nominee to be involved in developing communications and an information environment. If so, please describe the details of his/her expected work duties.

Name:	
Organization:	
E-mail Address:	
Date:	
Signature:	

#### **Selected Rural Area Information & Map**

#### 1. Selected Rural Area Information

#### 1.1 Basic Information of the Selected Area

(1) Name of the selected area	
(2) Surface/Square of the area	
(3) Population	

- (4) The background of the area (e.g. topography, history, on-going project, etc.)
- (5) The reasons why the area was selected
- (6) The characteristics of the area (e.g. main industry, residential area or not, rural or remote, etc.)
- (7) Future growth estimations regarding industry, population, etc.
- (8) Topographic map(s) of the area

Please prepare a geographical map(s) of the selected rural area and bring it to Japan.

Topographic map(s) needs appropriate contour (altitude) lines, map(s) of 1/50.000 is recommendable,

It is preferable to prepare 2 kinds of maps, such as map(s) of the entire province or country and map(s) of selected area(s).

#### Note:

See example of a topographic map; "2. Map of the selected rural area" (p.23).

(9) Other information

#### 1.2 Issues To Overcome in the Selected Area

Please describe the problems in the selected rural area and as many solutions as possible following the example. As your ideas do not need to be very precise, find at least 3 issues.

#### <Example>

The problem in rural areas:

In area A, the income of farmers is very low. One of the reasons is because they do not know the market price, so they tend to sell their crops very cheap due to price control by buyers.

Your idea to resolve the problem:

Farmers sell their crops at a reasonable price.
The means of solution, if you have any idea:
Regional office sends the market price of crops every week by SMS text massage.
The problem in rural areas:
The proofers in rain areas.
Your idea to resolve the problem:
Tour rues to resorve the problem.
The means of solution, if you have any idea:
The problem in rural areas:
Your idea to resolve the problem:
Total fact to receive the precional
The means of solution, if you have any idea:
The means of solution, if you have any idea.
The problem in rural areas:
Your idea to resolve the problem:
The means of solution, if you have any idea:
The means of solution, if you have any idea.
1.3 Existing infrastructure in the Selected Area  Please plot on the map or confirm the position of existing necessary facilities for network planni such as existing fixed optical fiber or metallic lines, base stations of mobile system, electrical pow facility, etc. by the time Core Phase starts.
(1) Users and subscribers
- Number of existing fixed telephone subscribers
- indiffer of existing fixed telephone subscribers
Northern Condition Makilla about subsequent
- Number of existing Mobile phone subscribers
- Number of existing Internet network (PC terminals) users
(2) Connection system(s); existing telecommunication network that new networks can connect to, particular cellular networks
(3) Legacy Infrastructure; existing facilities that can be utilized for new installation of rac
equipment, base stations, repeater stations, etc Premises;
- Power supplies;
- Access road;

(4) Other information

#### 1.4 Cost of Equipment and Facilities

(1) Cost of equipment in the selected area; average price of equipment which will be used for rural network projects. (This information will be used in "Network Planning Drills". You need to select necessary equipment and gather information about the costs.)

Name of Equipment	Costs (US\$ preferable)

(2) Local costs in the selected area; price of telecommunication facilities and others essential in telecommunication projects.

Items	Price (US\$)
1) Premises	
a. Land / 100m <sup>2</sup> City	
Rural area	
Mountain for repeater station	
b. Access Road to repeater station (8m-width)	
c. Building 100m² for office or base station	
20m² for repeater or terminal station	
2) Antenna Supporter	
a. Self-supporting tower 50m	
20m	
b. Guyed mast 50m	
20m	
15m	
c. Pole 10m	
5m	
3) Line Installation (material and installation	
a. AC Power Line / km	
b. Subscriber pair cable / km	
c. Optical cable (4 cores) / km with pole	
with existing pole	
4) Personnel costs / day	
a. Engineer	
b. Technician	
c. Rigger	
d. Worker	

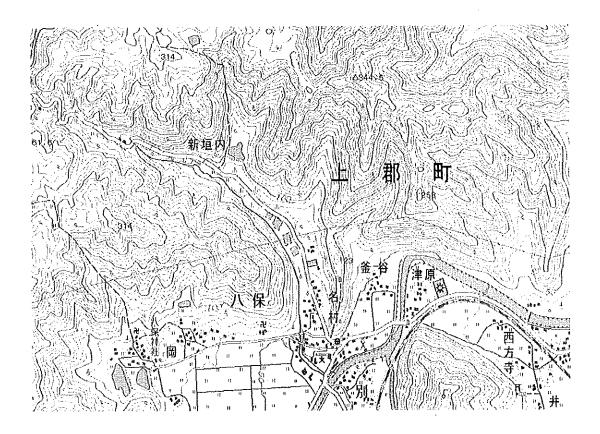
<sup>\*</sup> Gasoline consumption

Car; 1 liter / 10km, Engine generator; 10kVA: 3.6 liter / hour, 15kVA: 5.5 liter / hour

#### 2. Map of the Selected Rural Area

#### A map with appropriate contour (altitude) line is necessary.

#### Sample 1 (map(s) of selected area(s))

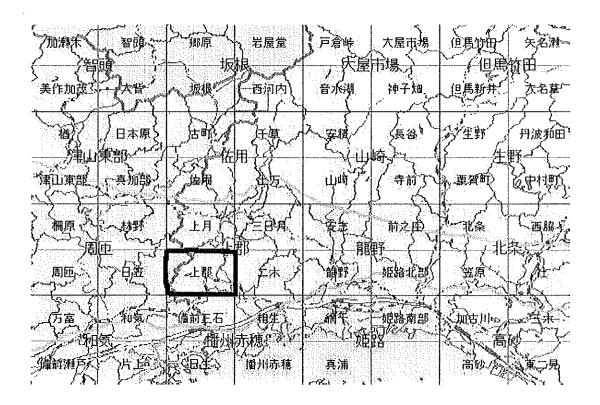


#### Note:

When participants come to Japan, please bring a relief map (paper) of the selected area in addition to digital data. In the network planning practice, the map will be needed because participants will be asked to plot a network on the map.

#### Sample 2 (map(s) of an entire province or country)

Please square off the selected area in the map showing the entire province or country as shown in Sample 2 below.



#### **Inception Report**

All participants are required to fill in this form and submit it as an "Inception Report" by July 15, 2011.

You will need the information and data in the Inception Report for two purposes in Japan. Firstly, you are going to make a presentation of the summary in your "Inception Report". Secondly, you will need the information and data together with "Selected Rural Area Information (Annex3)", when preparing the "Interim Report" at the end of the program in Japan.

Many lectures and drills require that all participants review the current condition of the communications and information environment thoroughly and to bring information that will be required for this Inception Report. As the Inception Report is crucial for your successful performance in the training, you are urged to start working on your Inception Report as soon as possible.

Although all parts are important, "Selected Rural Area Information" and map of the selected area are essential in preparing the Interim Report. Successful completion relies greatly on the accuracy of the data, therefore, please make sure to bring necessary information and data. Please combine the revised content of the Annex 3 Selected Rural Area Information that you have already submitted with the other parts of your Inception Report.

#### ✓ Selected rural area information

When you write your "Interim Report" in Japan, you will need relevant information to complete this part. It is recommended that participants collect the latest and most accurate data to ensure an effective training experience.

#### ✓ Map of the selected rural area

You are going to plan communications development and information environment on the map of the selected rural area. Therefore, a map with appropriate contour (altitude) line is necessary to estimate the line-of-sight in a radio transmission path. The map can be in any form (e.g. paper, data, etc.).

If you have any questions about Inception Report, please contact Someya. Yuko@jica.go.jp

#### **Inception Report 2011**

## for "Capacity Building for Developing Communications and Information Environment in a Rural Community"

Name:								
	Country:							
1. Organizational Infor	mation							
1.1 Organization which you	u balana ta							
(1) Name	u belong to							
(1) 1 111111								
(0) D . (1)								
(2) Date of Foundation								
(3) Home Page Address								
1.2 Type of Organization (s	select annronr	iste one)						
Government Body	zoroce ujejskojsk							
State Owned Company	or Public							
Private Company (Priv	atized year		)					
Others								
1.3 Organization Chart (P)	lease attach he	rewith)						
Organization Chart (1)	tense meneri ire	101111111111111111111111111111111111111						
					·			
1.4 Profile of Organization	1							
(1) Business Outline								
				•				
(2) Capital in thousand US doll				\$				
(3) Operation Revenue in thous				\$				
(4) Operation Expense in thous				\$				
(5) Total communication an	d information e	environment Ass	et in	\$				
thousand US dollars (6) Total Number of Employees								
	•	·						
	a. Number of Administrative Employees b. Number of Technical Employees							
O. Trained of Teenment L	inproj cos							
1.5 Country Data								
(1) Population					1			
Year	2008	2009	2	2010	present			
Population								

(2) Square (km<sup>2</sup>)

#### 2. National Telecommunications Infrastructure Information

2.1	Regu	latory	Autho	rity

- (1) Name of Regulatory Authority that supervises or controls your organization
- (2) Organization Chart of the authority (Please attach herewith)

#### 2.2 Privatization of Telecommunication Services

(1) Telecommunication services in your country are already privatized?

Fixed Line Yes / No Mobile Yes / No Internet Yes / No

(2) If "No", is there a national plan to privatize?

Yes / No If "Yes", when will it be privatized? Year

#### 2.3 Telecommunication Services in Your Country

Numbers of Companies/Organizations (Competitors) providing domestic	
telecommunications services	

<Companies Providing Domestic Telecommunication Services>

	Name of company	Service share (%)		
		Fixed line	Mobile	Internet
1				
2				
3				
4				
5				

<sup>\*</sup> When the number of companies is more than 5, please make additional lines

<Fixed Telephone Services>

STIACU Telephone Sel vices/	
(1) Total Number of Telephone Subscribers	
(2) Number of Telephone Subscribers per 100 inhabitants	
(3) Domestic Telephone Tariff (Typical)	
a. Initial fees (Installation fee, Subscription fee, etc.):	
b. Basic charge (Monthly)	
c. Call charges (Per unit)	
Local call	
Toll call	
d. Other charges	
(4) Revenue per line*	
(5) Expenses per line**	

<sup>\*</sup> Revenue per line; the figure dividing operation revenue by the number of activated lines of a fixed line telephone company in your country.

<sup>\*\*</sup> Expenses per line; the figure dividing operation expenses except depreciation by the number of activated Lines of a fixed line telephone company in your country.

(6) Increase/Decrease of Telephone Subscribers in Your Country

Year	2005	2006	2007	2008	2009	2010	Present
Number of Telephones							
Telephone Density*							

<sup>\*</sup> Telephone Density = (Number of Telephones / Population) × 100 (%)

(7) Increase/Decrease of Telephone Subscribers in Your Country Except Capital City

(1) Increase/Decrease of Telep	HONG GUG	OLIDOID III	TOU! COU	mily Daec	pr Cupiui	Oity	
Year	2005	2006	2007	2008	2009	2010	Present
Number of Telephones							
Telephone Density*							

<sup>\*</sup> Telephone Density = (Number of Telephones / Population) × 100 (%)

<Mobile Phone Services>

(1) Total number of mobile phone subscribers			
(2) Number of mobile phone subscribers per 100 inhabitants			
(3) Tariff (Typical)			
a. Basic charge			
b. Call charge			
c. Other charges			

(4) Increase/Decrease of Mobile Phone Subscribers in Your Country

Year	2005	2006	2007	2008	2009	2010	Present
Number of Telephones							
Telephone Density*							

<sup>\*</sup> Mobile phone Density = (Number of Telephones / Population) × 100 (%)

#### <Internet>

ATHEOT HELP	
(1) Number of Internet users in your country	
(2) Number of estimated PCs in your country	
(3) Tariff	
a. Basic charge	
b. Flat rate charge	
c. Other charges	

(4) Increase/Decrease of Internet in Your Country

Year	2005	2006	2007	2008	2009	2010	present
Number of hosts							
Number of users							
Number of PCs							
Internet users Density*							

<sup>\*</sup> Internet users Density = (Number of uses / Population) × 100 (%)

#### 2.4 Backbone Network Between Capital and Cities/Rural Areas

(1) Backbone network between capital city and major cities

Please fill in the table using following numbers.

Wide Use-1, Moderate Use-2, Limited Use-3, Not in Use-4

	Microwave	Optical Fiber	Satellite
Present			
Future			

(2) Backbone network between major cities and rural areas

Please fill in the table using following marks.

Wide Use-1, Moderate Use-2, Limited Use-3, Not in Use-4

	Microwave	Optical Fiber	Satellite
Present			
Future			

#### 2.5 Telecommunication Systems for Rural Areas

- (1) Typical example of rural network configuration in connection with the domestic network (Please attach herewith)
- (2) Technologies Applied to Rural Telecommunication
  Please fill in the table using following number.
  Wide Use-1, Moderate Use-2, Limited Use-3, Not in Use-4

	Open Cable Wire	HF Syste m	VHF /UHF /SHF point to point	Analog MAS (FDMA)	Digital MAS (TDMA)	Cellular	Satellite	Trans horizon	Optical Fiber	WLL
Present										
Future										

(3) Power facilities applied to Rural Telecommunication Please fill in the table using following number.

Wide Use-1, Moderate Use-2, Limited Use-3, Not in Use-4

	Commercial Electric Power	Engine Generator system	Photovoltaic Power system	Wind-Driven Generator	Waterpower generator	Thermionic generator	Others
Present							
Future			,				

(4) Other information about rural telecommunication in your country

## **2.6** <u>Current Problems in Rural Telecommunications and Countermeasures That Have Been Considered</u>

(1) Are there areas where there is no access to any telephone?  Number of villages without telephone access:  Rate of population without telephone access:
Is there any project or plan to reduce villages/population without telephone access? Explain the on-going project or future plan briefly.
(2) Technical problems (systems, facilities, etc.)
Explain current effort or future plans to resolve it, if any
(3) Human resources related problems (skills, knowledge of staff, etc.)
Explain current effort or future plans to resolve it, if any
(4) Others
2.7 Ongoing Projects and Future Plans for Rural Telecommunications
<ongoing for="" infrastructure="" projects="" rural="" telecommunication=""></ongoing>
(1) The name of the project
(2) Brief overview of the project (promoter, fund, coverage areas, geographical features, number of people involved, etc.)
(3) Project duration
(4) Network configuration
(5) Technologies applied
(6) Power facilities applied

(7) Gross amount of investment in US dollars
(8) Other comments
<future or="" plans="" study="" underway=""> (1) The name of the project</future>
(2) Brief overview of the project (promoter, fund, coverage areas, geographical features, number of people involved, etc.)
(3) How does it relate to the National Master Plan and/or National Telecommunication Development Plan?
(4) Project duration
(5) Network configuration
(6) Technologies applied
(7) Power facilities applied
(8) Gross amount of investment in US dollars
(9) Others

#### 3. National Communications and Information Environment Projects

- 3.1 Regarding Projects To Develop Communications and Information Environment (on-going and planned projects)
- \*If there are any projects, please provide a summary of the projects.
- (1) The name of the project
- (2) Brief overview of the project

End

#### For Your Reference

#### JICA and Capacity Development

The key concept underpinning JICA operations since its establishment in 1974 has been the conviction that "capacity development" is central to the socioeconomic development of any country, regardless of the specific operational scheme one may be undertaking, i.e. expert assignments, development projects, development study projects, training programs, JOCV programs, etc.

Within this wide range of programs, Training Programs have long occupied an important place in JICA operations. Conducted in Japan, they provide partner countries with opportunities to acquire practical knowledge accumulated in Japanese society. Participants dispatched by partner countries might find useful knowledge and re-create their own knowledge for enhancement of their own capacity or that of the organization and society to which they belong.

About 460 pre-organized programs cover a wide range of professional fields, ranging from education, health, infrastructure, energy, trade and finance, to agriculture, rural development, gender mainstreaming, and environmental protection. A variety of programs are being customized to address the specific needs of different target organizations, such as policy-making organizations, service provision organizations, as well as research and academic institutions. Some programs are organized to target a certain group of countries with similar developmental challenges.

#### Japanese Development Experience

Japan was the first non-Western country to successfully modernize its society and industrialize its economy. At the core of this process, which started more than 140 years ago, was the "adopt and adapt" concept by which a wide range of appropriate skills and knowledge have been imported from developed countries; these skills and knowledge have been adapted and/or improved using local skills, knowledge and initiatives. They finally became internalized in Japanese society to suit its local needs and conditions.

From engineering technology to production management methods, most of the know-how that has enabled Japan to become what it is today has emanated from this "adoption and adaptation" process, which, of course, has been accompanied by countless failures and errors behind the success stories. We presume that such experiences, both successful and unsuccessful, will be useful to our partners who are trying to address the challenges currently faced by developing countries.

However, it is rather challenging to share with our partners this whole body of Japan's developmental experience. This difficulty has to do, in part, with the challenge of explaining a body of "tacit knowledge," a type of knowledge that cannot fully be expressed in words or numbers. Adding to this difficulty are the social and cultural systems of Japan that vastly differ from those of other Western industrialized countries, and hence still remain unfamiliar to many partner countries. Simply stated, coming to Japan might be one way of overcoming such a cultural gap.

JICA, therefore, would like to invite as many leaders of partner countries as possible to come and visit us, to mingle with the Japanese people, and witness the advantages as well as the disadvantages of Japanese systems, so that integration of their findings might help them reach their developmental objectives.



#### **CORRESPONDENCE**

For enquiries and further information, please contact the JICA office or the Embassy of Japan. Further, address correspondence to:

Tokyo International Center, Japan International Cooperation Agency (JICA TOKYO)

Address: 2-49-5, Nishihara, Shibuya-ku, Tokyo 151-0066, Japan

TEL: 81-3-3485-7051 FAX: 81-3-3485-7904

## Job Report

- All the nominees are required to submit a Job Report, which is essential for screening the nominees. Those who do not submit this report will be at a disadvantage during the selection process due to the luck of relevant professional information. Please make sure to submit the report without fail.
- ✓ This report consists of two parts, Part 1 to be filled in by the nominee and Part 2 to be filled in by the supervisor of the nominee.
- ✓ The report should be submitted together with the Application Form to the JICA Tokyo no later than June 10, 2011.

# Part 1: Filled in by the Nominee

NAME OF EMPLOYER:

1) Regarding the organization th 1-1) Background of the organiza	-	-		ss, etc.)	)
1-2) Vision and Strategy for deve	elopii	ng commun	ications and inf	ormatio	n environment
1-3) Organization's projects for r	ural	area (com	pleted, on-goir	ng and j	planned projects)
2) Regarding the nominee 2-1) Main field and experience of	ıf vo	ur wark			
2 1) Main Hold and experience of		in Field	Experience:	f ves.	Number of
	I	k one)	tick as neces	-	working years
1. Optical fiber Transmission					
2. Radio wave Transmission					
3. Satellite Communication					
4. I.P.	ļ				
5. Operation & Maintenance					
6. Network Planning	<u> </u>				1
7. Others					
/. Others					
	l			***************************************	
2-2) Details of your position and	duti	es in netw	ork planning		
FROM (MONTH/YEAR):	duti	TO (MON	TH/YEAR)	тіті і	E OF YOUR POST :
		10 (1101)		1112	or room our.
NAME OF EMPLOYER:				TYPE	OF BUSINESS:
DESCRIPTION OF YOUR DUTIE	S:	•			
FROM (MONTH/YEAR):		TO (MON	TH/YEAR):	TITLI	E OF YOUR POST :
NAME OF EMPLOYER:	<u>C.</u>			TYPE	OF BUSINESS:
DESCRIPTION OF YOUR DUTIE	<b>S</b> :				
<b>TOTAL</b>					
<u> </u>					
TDOM OF COMPANY AND COMPANY AN		BO 5		I	
FROM (MONTH/YEAR):		TO (MON	ITH/YEAR):	TTTL	E OF YOUR POST:

TYPE OF BUSINESS:

DESCRIPTION OF VOLES DUTIES.
DESCRIPTION OF YOUR DUTIES:
2-3) Experience in outside-plant networking
a. Title of your position:
1. Donat day of our adulton
b. Description of your duties:
·
2-4) Involvement/ duties in developing communications and an information environment at present or in the future
present of in the fature
0)37
3) Your expectations of this program 2.1) What do you think you need to promote communications development and on
3-1) What do you think you need to promote communications development and an information environment?
momentum.
2.2) What do you want to loom most in this program?
3-2) What do you want to learn most in this program?
Name:
Organization:
E-mail Address: Date:
Signature:

## Part 2: To Be Filled in by the Supervisor of the Nominee

This report will be used only for screening the nominees for this course. This part should be filled in by the supervisor of the nominee and will constitute an important part of the selection process together with "Part 1" which is to be filled in by the nominee.

This program requires active participation of the organization that the participant works for during the preliminary and final phases of the program. The specific cooperation required is mentioned below. Please be aware of this requirement when filling out the application.

- > The participant of this program is required to submit reports before and after the training program in Japan, which may require preparation during ordinary working hours.
- Prior to submitting the Inception Report by the participant, the organization must select the model area where rural telecommunications network development will be planned in Japan during the program.
- Feedback should be given on the content of Interim Report, which will be presented by the participant on his/her return home from Japan.
- 1) What does your organization need to promote communications development and an information environment?

- 2) What do you expect the nominee to learn in this program?
- Possibility of the nominee to be involved in developing communications and an information environment. If so, please describe the details of his/her expected work duties.

Name:	
Organization:	
E-mail Address:	
Date:	
Signature:	

## **Selected Rural Area Information & Map**

## 1. Selected Rural Area Information

#### 1.1 Basic Information of the Selected Area

(1) Name of the selected area	
(2) Surface/Square of the area	
(3) Population	

- (4) The background of the area (e.g. topography, history, on-going project, etc.)
- (5) The reasons why the area was selected
- (6) The characteristics of the area (e.g. main industry, residential area or not, rural or remote, etc.)
- (7) Future growth estimations regarding industry, population, etc.
- (8) Topographic map(s) of the area

Please prepare a geographical map(s) of the selected rural area and bring it to Japan.

Topographic map(s) needs appropriate contour (altitude) lines, map(s) of 1/50.000 is recommendable.

It is preferable to prepare 2 kinds of maps, such as map(s) of the entire province or country and map(s) of selected area(s).

#### Note:

See example of a topographic map; "2. Map of the selected rural area" (p.23).

(9) Other information

#### 1.2 Issues To Overcome in the Selected Area

Please describe the problems in the selected rural area and as many solutions as possible following the example. As your ideas do not need to be very precise, find at least 3 issues.

#### <Example>

The problem in rural areas:

In area A, the income of farmers is very low. One of the reasons is because they do not know the market price, so they tend to sell their crops very cheap due to price control by buyers.

Your idea to resolve the problem:

Farmers sell their crops at a reasonable price.  The means of solution, if you have any idea:
Regional office sends the market price of crops every week by SMS text massage.
The problem in rural areas:
Your idea to resolve the problem:
The means of solution, if you have any idea:
The problem in rural areas:
Your idea to resolve the problem:
The means of solution, if you have any idea:
The problem in rural areas:
Your idea to resolve the problem:
The means of solution, if you have any idea:
1.3 Existing infrastructure in the Selected Area  Please plot on the map or confirm the position of existing necessary facilities for network planning such as existing fixed optical fiber or metallic lines, base stations of mobile system, electrical power facility, etc. by the time Core Phase starts.
(1) Users and subscribers - Number of existing fixed telephone subscribers
- Number of existing Mobile phone subscribers
- Number of existing Internet network (PC terminals) users
(2) Connection system(s); existing telecommunication network that new networks can connect to, in particular cellular networks
<ul> <li>(3) Legacy Infrastructure; existing facilities that can be utilized for new installation of radio equipment, base stations, repeater stations, etc.</li> <li>Premises;</li> </ul>
- Power supplies;
- Access road;

(4) Other information

## 1.4 Cost of Equipment and Facilities

(1) Cost of equipment in the selected area; average price of equipment which will be used for rural network projects. (This information will be used in "Network Planning Drills". You need to select necessary equipment and gather information about the costs.)

Name of Equipment	Costs (US\$ preferable)		

(2) Local costs in the selected area; price of telecommunication facilities and others essential in telecommunication projects.

Items	Price (US\$)
1) Premises	
a. Land / 100m <sup>2</sup> City	
Rural area	
Mountain for repeater station	
b. Access Road to repeater station (8m-width)	
c. Building 100m² for office or base station	
20m <sup>2</sup> for repeater or terminal station	
2) Antenna Supporter	:
a. Self-supporting tower 50m	
20m	
b. Guyed mast 50m	
20m	
15m	
c. Pole 10m	
5m	
3) Line Installation (material and installation	
a. AC Power Line / km	
b. Subscriber pair cable / km	
c. Optical cable (4 cores) / km with pole	
with existing pole	
4) Personnel costs / day	·
a. Engineer	
b. Technician	
c. Rigger	
d. Worker	

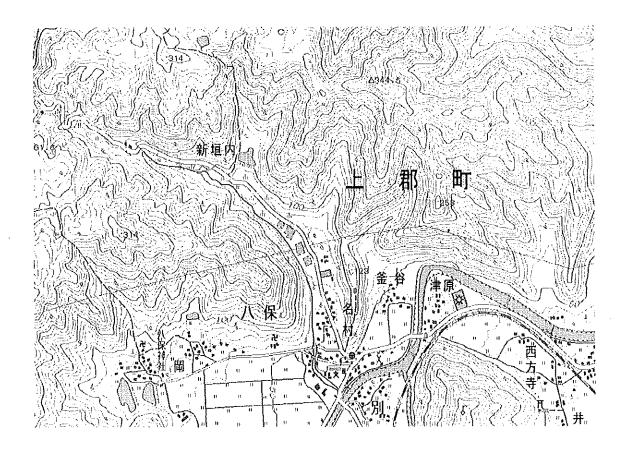
<sup>\*</sup> Gasoline consumption

Car; 1 liter / 10km, Engine generator; 10kVA: 3.6 liter / hour, 15kVA: 5.5 liter / hour

## 2. Map of the Selected Rural Area

## A map with appropriate contour (altitude) line is necessary.

## Sample 1 (map(s) of selected area(s))

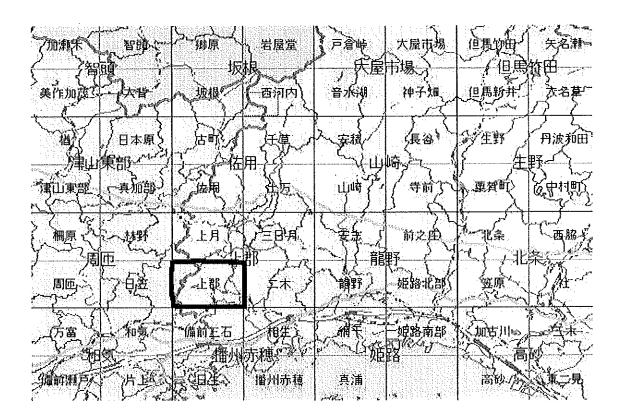


## Note:

When participants come to Japan, please bring a relief map (paper) of the selected area in addition to digital data. In the network planning practice, the map will be needed because participants will be asked to plot a network on the map.

## Sample 2 (map(s) of an entire province or country)

Please square off the selected area in the map showing the entire province or country as shown in Sample 2 below.



## **Inception Report**

All participants are required to fill in this form and submit it as an "Inception Report" by July 15, 2011.

You will need the information and data in the Inception Report for two purposes in Japan. Firstly, you are going to make a presentation of the summary in your "Inception Report". Secondly, you will need the information and data together with "Selected Rural Area Information (Annex3)", when preparing the "Interim Report" at the end of the program in Japan.

Many lectures and drills require that all participants review the current condition of the communications and information environment thoroughly and to bring information that will be required for this Inception Report. As the Inception Report is crucial for your successful performance in the training, you are urged to start working on your Inception Report as soon as possible.

Although all parts are important, "Selected Rural Area Information" and map of the selected area are essential in preparing the Interim Report. Successful completion relies greatly on the accuracy of the data, therefore, please make sure to bring necessary information and data. Please combine the revised content of the Annex 3 Selected Rural Area Information that you have already submitted with the other parts of your Inception Report.

#### ✓ Selected rural area information

When you write your "Interim Report" in Japan, you will need relevant information to complete this part. It is recommended that participants collect the latest and most accurate data to ensure an effective training experience.

#### ✓ Map of the selected rural area

You are going to plan communications development and information environment on the map of the selected rural area. Therefore, a map with appropriate contour (altitude) line is necessary to estimate the line-of-sight in a radio transmission path. The map can be in any form (e.g. paper, data, etc.).

If you have any questions about Inception Report, please contact <u>Someya.Yuko@jica.go.jp</u>

## **Inception Report 2011**

## for "Capacity Building for Developing Communications and Information Environment in a Rural Community"

	Name:
	Country:
<b>Organizational Information</b>	

## 1. Organizational intol mation

## 1.1 Organization which you belong to

- (1) Name
- (2) Date of Foundation
- (3) Home Page Address

#### 1.2 Type of Organization (select appropriate one)

Government Body
State Owned Company or Public
Private Company (Privatized year
Others

## 1.3 Organization Chart (Please attach herewith)

#### 1.4 Profile of Organization

(1) Business Outline

(2) Capital in thousand US dollars	\$
(3) Operation Revenue in thousand US dollars	\$ .
(4) Operation Expense in thousand US dollars	\$
(5) Total communication and information environment Asset in thousand US dollars	\$
(6) Total Number of Employees	
a. Number of Administrative Employees	
b. Number of Technical Employees	

#### 1.5 Country Data

(1) Population

Year	2008	2009	2010	present
Population				

(2) Square (km²)

## 2. National Telecommunications Infrastructure Information

2.1 Regulatory Authority
(1) Name of Regulatory Authority that supervises or controls your organization

(2) Organization Chart of the authority (Please attach herewith)

(1) Telecommu	mication se	rvices in your co	untry are already privatiz	zed?
Fixed	d Line	Yes / No		
Mob:	ile	Yes / No		
Inter	net	Yes / No		

#### 2.3 Telecommunication Services in Your Country

	pers of Companies/Organizations (Competitors) providing domestic
telecommunications services	mmunications services

<Companies Providing Domestic Telecommunication Services>

	Name of company		Service share (%)					
]		Fixed line	Mobile	Internet				
1								
2								
3								
4								
5		·						

<sup>\*</sup> When the number of companies is more than 5, please make additional lines

<Fixed Telephone Services>

At the distribute Set vices.	
(1) Total Number of Telephone Subscribers	
(2) Number of Telephone Subscribers per 100 inhabitants	
(3) Domestic Telephone Tariff (Typical)	
a. Initial fees (Installation fee, Subscription fee, etc.):	
b. Basic charge (Monthly)	
c. Call charges (Per unit)	
Local call	
Toll call	
d. Other charges	
(4) Revenue per line*	
(5) Expenses per line**	

<sup>\*</sup> Revenue per line; the figure dividing operation revenue by the number of activated lines of a fixed line telephone company in your country.

<sup>\*\*</sup> Expenses per line; the figure dividing operation expenses except depreciation by the number of activated Lines of a fixed line telephone company in your country.

(6) Increase/Decrease of Telephone Subscribers in Your Country

(0) 111010112012 01 101							
Year	2005	2006	2007	2008	2009	2010	Present
Number of Telephones							
Telephone Density*	l						

<sup>\*</sup> Telephone Density = (Number of Telephones / Population) × 100 (%)

(7) Increase/Decrease of Telephone Subscribers in Your Country Except Capital City

٠,	7) mercusciplecicuse of relephone subscribers in roar Country Except Cupital City									
ſ	Year	2005	2006	2007	2008	2009	2010	Present		
Ī	Number of Telephones									
	Telephone Density*									

<sup>\*</sup> Telephone Density = (Number of Telephones / Population) × 100 (%)

#### <Mobile Phone Services>

(1) Total number of mobile phone subscribers	
(2) Number of mobile phone subscribers per 100 inhabitants	
(3) Tariff (Typical)	
a, Basic charge	
b. Call charge	
c. Other charges	

(4) Increase/Decrease of Mobile Phone Subscribers in Your Country

Year	2005	2006	2007	2008	2009	2010	Present
Number of Telephones							
Telephone Density*							

<sup>\*</sup> Mobile phone Density = (Number of Telephones / Population) × 100 (%)

#### <Internet>

(1) Number of Internet users in your country	
(2) Number of estimated PCs in your country	
(3) Tariff	
a. Basic charge	
b. Flat rate charge	
c. Other charges	

(4) Increase/Decrease of Internet in Your Country

1) mercuse/Decreuse of memer in Tour Country								
Year	2005	2006	2007	2008	2009	2010	present	
Number of hosts								
Number of users								
Number of PCs								
Internet users Density*								

<sup>\*</sup> Internet users Density = (Number of uses / Population) × 100 (%)

#### 2.4 Backbone Network Between Capital and Cities/Rural Areas

(1) Backbone network between capital city and major cities

Please fill in the table using following numbers.

Wide Use-1, Moderate Use-2, Limited Use-3, Not in Use-4

	Microwave	Optical Fiber	Satellite
Present		•	
Future			

(2) Backbone network between major cities and rural areas

Please fill in the table using following marks.

Wide Use-1, Moderate Use-2, Limited Use-3, Not in Use-4

	Microwave	Optical Fiber	Satellite
Present			
Future			

#### 2.5 Telecommunication Systems for Rural Areas

- (1) Typical example of rural network configuration in connection with the domestic network (Please attach herewith)
- (2) Technologies Applied to Rural Telecommunication
  Please fill in the table using following number.
  Wide Use-1, Moderate Use-2, Limited Use-3, Not in Use-4

	Open Cable Wire	HF Syste m	VHF /UHF /SHF point to point	Analog MAS (FDMA)	Digital MAS (TDMA)	Cellular	Satellite	Trans horizon	Optical Fiber	WLL
Present							]			
Future										

(3) Power facilities applied to Rural Telecommunication Please fill in the table using following number.

Wide Use-1 Moderate Use-2 Limited Use-3 Not in Use-4

AAICI	e USE-1, MUGE	raic USC-2,	Lillined Osc-5,	NOT III Cac-	7	·····	
	Commercial	Engine	Photovoltaic `	Wind-Driven	Waterpower	Thermionic	
•	Electric	Generator	Power	Generator	generator	generator	Others
<b>1</b>	Power	system	system				
Present							
Future							

(4) Other information about rural telecommunication in your country

# 2.6 <u>Current Problems in Rural Telecommunications and Countermeasures That Have Been Considered</u>

(1) Are there areas where there is no access to any telephone?  Number of villages without telephone access:  Rate of population without telephone access:
Is there any project or plan to reduce villages/population without telephone access? Explain the on-going project or future plan briefly.
(2) Technical problems (systems, facilities, etc.)
Explain current effort or future plans to resolve it, if any
(3) Human resources related problems (skills, knowledge of staff, etc.)
Explain current effort or future plans to resolve it, if any
(4) Others
2.7 Ongoing Projects and Future Plans for Rural Telecommunications
<ongoing for="" infrastructure="" projects="" rural="" telecommunication=""></ongoing>
(1) The name of the project
(2) Brief overview of the project (promoter, fund, coverage areas, geographical features, number of people involved, etc.)
(3) Project duration
(4) Network configuration
(5) Technologies applied
(6) Power facilities applied

(7) Gross amount of investment in US dollars
(8) Other comments
<future or="" plans="" study="" underway=""> (1) The name of the project</future>
(2) Brief overview of the project (promoter, fund, coverage areas, geographical features, number of people involved, etc.)
(3) How does it relate to the National Master Plan and/or National Telecommunication Development Plan?
(4) Project duration
(5) Network configuration
(6) Technologies applied
(7) Power facilities applied
(8) Gross amount of investment in US dollars
(9) Others

## 3. National Communications and Information Environment Projects

- 3.1 Regarding Projects To Develop Communications and Information Environment (on-going and planned projects)
- \*If there are any projects, please provide a summary of the projects.
- (1) The name of the project
- (2) Brief overview of the project

End





# Guidelines of Application Form for the JICA Training and Dialogue Program

The attached form is to be used to apply for the training and dialogue programs of the Japan International Cooperation Agency (JICA), which are implemented as part of the Official Development Assistance Program of the Government of Japan. Please complete the application form while referring to the following and consult with the respective country's JICA Office - or the Embassy of Japan if the former is not available - in your country for further information.

#### 1. Parts of Application Form to be completed

#### 1) Which part of the form should be submitted?

It depends on the type of training and dialogue program you are applying for.

#### >Application for Group and Region Focused Training Program

Official application and Parts A and B including Medical History and Examination must be submitted.

# >>Application for Country Focused Training Program including Counterpart Training Program

Part B including Medical History and Examination will be submitted. Official application and Part A need not to be submitted

#### 2) How many parts does the Application Form consist of?

The Application Form consists of three parts as follows;

#### Official Application

This part is to be confirmed and signed by the head of the relevant department/division of the organization which is applying.

#### Part A. Information on the Applying Organization

This part is to be confirmed by the head of the relevant department/division of the organization which is applying.

#### Part B. Information About the Nominee including Medical History and Examination

This part is to be completed by the person who is nominated by the organization applying. The applicants for Group and Region Focused Training Program are required to fill in every item. As for the applications for Country Focused Training Program including Counterpart Training Program and some specified International Dialogue Programs, it is required to fill in the designated "required" items as is shown on the Form.

Please refer to the General Information to find out which type the training and dialogue program that your organization applies for belongs to.

#### 2. How to complete the Application Form

In completing the application form, please be advised to:

- (a) carefully read the General Information (GI) for which you intend to apply, and confirm if the objectives and contents are relevant to yours,
- (b) be sure to write in the title name of the course/seminar/workshop/project accurately





according to the GI, which you intend to apply,

- (c) use a typewriter/personal computer in completing the form or write in block letters,
- (d) fill in the form in English,
- (e) use Øor "x" to fill in the ( ) check boxes,
- (f) attach a picture of the Nominee,
- (g) attach additional page(s) if there is insufficient space on the form,
- (h) prepare the necessary document(s) described in the General Information (GI), and attach it (them) to the form,
- (i) confirm the application procedure stipulated by your government, and
- (j) submit the original application form with the necessary document(s) to the responsible organization of your government according to the application procedure.

Any information that is acquired through the activities of the Japan International Cooperation Agency (JICA), such as the nominee's name, educational record, and medical history, shall be properly handled in view of the importance of safeguarding personal information.

#### 3. Privacy Policy

#### 1) Scope of Use

Any information used for identifying individuals that is acquired by JICA will be stored, used, or analyzed only within the scope of JICA activities. JICA reserves the right to use such identifying information and other materials in accordance with the provisions of this privacy policy.

#### 2) Limitations on Use and Provision

JICA shall never intentionally provide information that can be used to identify individuals to any third party, with the following three exceptions:

- (a) In cases of legally mandated disclosure requests;
- (b) In cases in which the provider of information grants permission for its disclosure to a .third party;
- (c) In cases in which JICA commissions a party to process the information collected; the information provided will be within the scope of the commissioned tasks.

#### 3) Security Notice

JICA takes measures required to prevent leakage, loss, or destruction of acquired information, and to otherwise properly manage such information.

#### 4. Copyright policy

Participants of the JICA Training and Dialogue program are requested to comply with the following copyright policy;

Article 1. Compliance matters with participants' drafting of documents (various reports, action plans, etc.) and presentations (report meetings, lectures, speeches, etc.)

1. Any contents of the documents and presentations shall be created by themselves in principle.



## CONFIDENTIAL

- 2. Comply with the following matters, if you, over the limit of quotation, have to use a third person's work (reproduction, photograph, illustration, map, figure, etc.) that is protected under laws or regulations in your country or copyright-related multinational agreements or the like:
- (1) Obtain license to use the work on your own responsibility. In this case, the scope of the license shall meet the provisions of Article 2.
- (2) Secure evidential material that proves the grants of the license and specifies the scope of the license.
- (3) Consult with the third party and perform the payment procedure on your own responsibility regarding negotiations with a third person about the consideration for granting the license and the procedure for paying the consideration,.

#### Article 2. Details of use of works used for training

- (1) The copyright on a work that a participant prepares for a training course shall belong to the trainee. The copyright on the parts where a third party's work is used shall belong to the third party.
- (2) When using texts, supplementary educational materials and other materials distributed for the JICA training courses, participants shall comply with the purposes and scopes approved by each copyright holder.





Training Programs under Technical Cooperation with the Government of Japan

## Application Form for the JICA Training and Dialogue Program

## **OFFICIAL APPLICATION**

(to be confirmed and signed by the head of the relevant department / division of the applying organization)

_1. T	itle:	Please	<u>write</u>	down	as sh	o <u>wn in</u>	the G	Senera	i Information	າ)		
2. N	iumb	er: (P	lease	write o	lown a	s show	wn in t	the Ge	neral inform	nation)		
J	0		-			T						
					<u> </u>							
3. C	ount	ry Na	me:				_					<u>-</u>
											_	
4. N	ame	of Ap	plyir	ng Or	ganiz	ation	ı:					
5. N	ame	of the	e No:	nine	e(s):			-				
1)		_		_				-	3)			
2)						_	_		4)	<del></del> ,		
Coo	perat			-				atch q	ualified nor			pan International in the programs.
Date	e:		_					<u> </u>	Signature:	<del>-</del>		
Nan	ne:	_										
Des	ignat	ion / P	ositio	<u>n ;</u>			_					
Dep	artme	ent / D	ivisio	n .	:							Official Stamp
Offic	e Ad	dress	and		Address	s: 						
Con	tact	nforma _	ation		Telepho	ne:			Fax:		E-mai	l:
	!											
i ha	ive e		ed th	e do	cume	nts in	this	form			Accord	dingly I agree to
Date	e:							!	Signature:			
Nan	ne:		1	1								
Des	ignat	ion / P	ositio	n ]								Official Stamp
Dep	artme	ent / D	ivisio	n :								





## Part A: Information on the Applying Organization

(to be confirmed by the head of the department / division)

1) Name of Organization:
2) The mission of the Organization and the Department / Division:
2. Purpose of Application
1) Current Issues: Describe the reasons for your organization claiming the need to participate in the training and dialogue program, with reference to issues or problems to
be addressed.
2) Objective: Describe what your organization intends to achieve by participating in the training and dialogue program.
2) Objective: Describe what your organization intends to achieve by participating in the
2) Objective: Describe what your organization intends to achieve by participating in the
2) Objective: Describe what your organization intends to achieve by participating in the
2) Objective: Describe what your organization intends to achieve by participating in the



Japan International Cooperation Agency CONFIDENTIAL

<ol><li>Future Plan of Actions: Describe how your organization s achievements, in addressing the said issues or problems.</li></ol>	hall make use of the expected
·	
4) Selection of the Nominee: Describe the reason(s) the notice the said purpose, referring to the following view points Capacity /Position, 3) Plans for the candidate after the train Plan of organization and 5) Others.	s; 1) Course requirement, 2)





## Part B: Information about the Nominee

(to	рę	completed	рy	tne	Nominee)	

NOTE>>>The applicants for Group and Region Focused Training Program are required to fill in "Every Item". As for the applications for Country Focused Training Program including Counterpart Training Program and some specified International Dialogue Programs, it is required to fill in the designated "required" items as is shown below.

1. Ti	itle: (	Please v	vrite d	own a	ıs sh	own i	n the	Gener	al l	nform	ation	n) (r	equir	ed)			Artach ricinih (Gigrap	ee s	
2. N	umb	er: (Plea	ase w	rite do	wn a	is sho	own in	the G	en	eral In	form	natio	n) <b>(re</b>	quir	ed)				
J	0		-														nonthe Size		
1) N	ame	nation a of Nom Name					•		) a	re all	l red	quir	ed)				Attach cunjan submit	y to	be.
			_]																
- F1	rst N	ame	_	1	Τ-			=	1-			·					T T		
⊥ Mi	albhi	Name											L						
	daie	ITAITIE	$\top$	T	Т				Τ								T T		
				_J									J						
25000	itions howr	ility i in the i	oas sp	òmi.								22.27.22	V//APXX/2			4. (2.	e write ''April'	こうじルン	the
3) Se	13 1 15 2 1.	Angelogia Posty, 4	× 1980 (200 2) (200			( )	——- Male	(	)	 Fema	ile		)ate		onth	e eterno	rear	.,	<b>30</b> .
4) Re	ligio	्रिस्ट्रिस्ट्रिस्ट्रिस्ट्रिस्ट्रिस्ट्रिस्ट्रिस्ट्रिस्ट्रिस्ट्रिस्ट्रिस्ट्रिस्ट्रिस्ट्रिस्ट्रिस्ट्रिस्ट्रिस्ट्र	T.Z.		4					-									
6) Pi	reser	nt Posit	ion a	nd C	urre	nt D	uties	· · · · · · · · · · · · · · · · · · ·			_								
Orga	nizati	on _			•			_											
Depa	ırtmer	nt / Divisi	on																
Pres	ent Po	osition								-									
Date	of e	nploymer	nt by	Da	ite	Мо	nth	Yea	r	Date	of a	ssig	nment	to the	Da	ste	Month	Y	ear
the pr	esent	organizat	ion							pres	ent p	ositi	on						
7) T\	/pe o	f Orgai	nizati	On	-	_										-			
		al Gove				( )	Loça	l Gove	rnr	nental	!	_		) Pu	blic E	nterp	rise		
( ) F	Private	e (profit)				( )	NGO	/Privat	le (	Non-p	rofit	)	(	) Un	iversit	у			
( )	Other	(						)											

8) Outline of duties: Describe your current duties



# CONFIDENTIAL

9	) Contact I	Information
---	-------------	-------------

	Address:							
Office	TEL:	Mobile (Cell Phone):						
	FAX:	E-mail:						
	Address:							
Home	TEL:	Mobile (Cell Phone):						
	FAX:	E-mail:						
	Name: Relationship to you:							
Contact person	Address:							
in emergency	TEL:	Mobile (Cell Phone):						
	FAX:	E-mail:						

10) Others (if necessary)			
	_		

#### 4. Career Record

1) Job Record (After graduation)

	City	Pe	riod				
Organization	City/ Country	From To Month/Year Month/Year		Position or Title	Brief Job Description		
			<del> </del>				
					·		

2) Educational Record (Higher Education)(required)

	City/ Country	Period		<u> </u>		
Institution		From Month/Year	To Month/Year	Degree obtained	Major 	
	÷				-	
1 1						
-						
					<b>3</b>	



# CONFIDENTIAL

3) Training or Study in Foreign Countries; please write your past visits to Japan specifically as much as possible, if any.

		City/ Country	Period			
	Institution		From Month/Year	To Month/Year	Field of Study / Program Title	
			_			
Ĺ						

5. Language Proficiency (required)

1) Language to be used in the program (as in GI)				
Listening	( ) Excellent	( ) Good	( ) Fair	( ) Poor
Speaking	( ) Excellent	( ) Good	( ) Fair	( ) Poor
Reading	( ) Excellent	( ) Good	( ) Fair	( ) Poor
Writing	( ) Excellent	( ) Good	( ) Fair	( ) Poor
Certificate (Examples: TOEFL, TOEIC)				· 
2) Mother Tongue				
3)Other languages ( )	( ) Excellent	( ) Good	( ) Fair	( ) Poor

Good: Conversational accuracy & fluency in a wide range of situations: discussions, short presentations & interviews. Compound complex sentences. Extended essay formation.

<sup>1</sup> Fair: Broader range of language related to expressing opinions, giving advice, making suggestions. Limited compound and complex sentences & expanded paragraph formation.

Poor: Simple conversation level, such as self-introduction, brief question & answer using the present and past tenses.

<sup>&</sup>lt;sup>1</sup> Excellent: Refined fluency skills and topic-controlled discussions, debates & presentations. Formulates strategies to deal with various essay types, including narrative, comparison, cause-effect & argumentative essays.



# CONFIDENTIAL

#### 6. Expectation on the applied training and dialogue program

1) Personal Goal: Describe what you intend to achieve in the applied training and dialogue program
in relation to the organizational purpose described in Part A-2.
2) Relevant Experience: Describe your previous vocational experiences which are highly relevant in
the themes of the applied training and dialogue program. (required)
3) Area of Interest: Describe your subject of particular interest with reference to the contents of the
applied training and dialogue program. (required)

#### \*7. Declaration (to be signed by the Nominee) (required)

I certify that the statements I made in this form are true and correct to the best of my knowledge. If accepted for the program, I agree:

- (a) not to bring or invite any member of my family (except for the program whose period is one year or more).
- (b) to carry out such instructions and abide by such conditions as may be stipulated by both the nominating government and the Japanese Government regarding the program,
- (c) to follow the program, and abide by the rules of the institution or establishment that implements the program,
- (d) to refrain from engaging in political activity or any form of employment for profit or gain,
- (e) to return to my home country at the end of the activities in Japan on the designated flight schedule arranged by JICA,
- (f) to discontinue the program if JICA and the applying organization agree on any reason for such discontinuation and not to claim any cost or damage due to the said discontinuation.
- (g) to consent to waive exercise of my copyright holder's rights for documents or products that are produced during the course of the project, against duplication and/or translation by JICA, as long as they are used for the purposes of the program.
- (h) to approve the privacy policy and the copyright policy mentioned in the Guidelines of Application.

  JICA's Information Security Policy in relation to Personal Information Protection
  - JICA will properly and safely manage personal information collected through this application form in accordance with JICA's privacy policy and the relevant laws of Japan concerning protection of personal information and take protection measures to prevent divulgation, loss or damages of such personal information.
  - Unless otherwise obtained approval from an applicant itself or there are valid reasons such as disclosure under laws and ordinances, etc., and except for the following 1.-3., JICA will neither





provide nor disclose personal information to any third party. JICA will use personal information provided only for the purposes in the following 1.-3 and will not use for any purpose other than the following 1.-3 without prior approval of an applicant itself.

- 1. To provide technical training to technical training participants from developing countries.
- 2 To provide technical training to technical training trainees from developing countries under the Citizens' Cooperation Activities..
- In addition to 1, and 2, above, if the government of Japan or JICA determines necessary in the course of technical cooperation.

Date:	Signature:
	Print Name:



1. Present Status

## Japan International Cooperation Agency

CONFIDENTIAL

## MEDICAL HISTORY AND EXAMINATION

(a) Do you	currently us	se any drugs for the treatment of a medical conditi	ion? (Give name & dosage.)		
( ) No	( ) Yes >> Name of Medication ( ), Quantity (				
(b) Are yo	u pregnant?				
( <u>)</u> No	( ) Yes (	months )			
(c) Are yo	u allergic to	any medication or food?			
( ) No	( ) Yes >:	>> ( ) Medication ( ) Food ( ) Other:			
(d) Please	indicate an	needs arising from disabilities that might necessi	tate additional support or facilities.		
		ead to exclusion of persons with disability from the progr y the JICA official in charge for a more detailed account			
2. Medical	History				
	-	significant or serious illness? (If hospitalized, give	place & dates.)		
Past:	( ) No	( ) Yes>>Name of illness (	), Place & dates ( )		
Present:	( ) No	( ) Yes>>Present Condition (	)		
(b) Have y	ou ever bee	n a patient in a mental hospital or been treated by	a psychiatrist?		
Past:	( ) No	( ) Yes>>Name of illness (	), Place & dates ( )		
Present:	( ) No	( ) Yes>>Present Condition (	)		
(c) High b	lood pressur	· · ·			
Past:	( ) No	( ) Yes	<del></del>		
Present:	( ) No	( ) Yes>>Present Condition ( ) mm/Hg t	to ( ) mm/Hg		
	es (sugar in				
Past:	( ) No	( ) Yes			
Present:		( ) Yes>>Present Condition (	- · · · · · · · · · · · · · · · · · · ·		
, , , , , , , , , , , , , , , , , , , ,	( ) No	Are you taking any medicine or insulin?	( ) No ( ) Yes		
(e) Past H	listory: What	illness(es) have you had previously?	( ) 10 ( ) 103		
( ) Stoma		( ) Liver Disease ( ) Heart Disease	e ( ) Kidney Disease		
Intestinal D		( ) From Discuss	) Manay Disease		
( ) Tubero		( ) Asthma ( ) Thyroid Proble	em		
' ' ·		>>> Specify name of illness (	, , , , , , , , , , , , , , , , , , ,		
	>>> Specify	/ Specify hame of niness (	,		
( ) Other	->> Specify	<u></u>			
(e') Has thi	s disease be				
()Yels		pecify name of illness)			
	Present Co	_ <del></del>	)		
3. Other: A	Any restricti	ons on food and behavior due to health or relig	gious reasons?		
<u> </u>			<del></del>		
	it I have read knowledge.	d the above instructions and answered all questio	ns truthfully and completely to the		
		at that medical conditions resulting from an undisci ensated by JICA and may result in termination of t			
Date:		Signature:			
		Print Name:			